< □ > < □ > < □ > < □ > < □ > < □ > < □ > < □ > < □ > < □ > < □ > < □ > < □ > < □ > < □ > < □ > < □ > < □ > < □ > < □ > < □ > < □ > < □ > < □ > < □ > < □ > < □ > < □ > < □ > < □ > < □ > < □ > < □ > < □ > < □ > < □ > < □ > < □ > < □ > < □ > < □ > < □ > < □ > < □ > < □ > < □ > < □ > < □ > < □ > < □ > < □ > < □ > < □ > < □ > < □ > < □ > < □ > < □ > < □ > < □ > < □ > < □ > < □ > < □ > < □ > < □ > < □ > < □ > < □ > < □ > < □ > < □ > < □ > < □ > < □ > < □ > < □ > < □ > < □ > < □ > < □ > < □ > < □ > < □ > < □ > < □ > < □ > < □ > < □ > < □ > < □ > < □ > < □ > < □ > < □ > < □ > < □ > < □ > < □ > < □ > < □ > < □ > < □ > < □ > < □ > < □ > < □ > < □ > < □ > < □ > < □ > < □ > < □ > < □ > < □ > < □ > < □ > < □ > < □ > < □ > < □ > < □ > < □ > < □ > < □ > < □ > < □ > < □ > < □ > < □ > < □ > < □ > < □ > < □ > < □ > < □ > < □ > < □ > < □ > < □ > < □ > < □ > < □ > < □ > < □ > < □ > < □ > < □ > < □ > < □ > < □ > < □ > < □ > < □ > < □ > < □ > < □ > < □ > < □ > < □ > < □ > < □ > < □ > < □ > < □ > < □ > < □ > < □ > < □ > < □ > < □ > < □ > < □ > < □ > < □ > < □ > < □ > < □ > < □ > < □ > < □ > < □ > < □ > < □ > < □ > < □ > < □ > < □ > < □ > < □ > < □ > < □ > < □ > < □ > < □ > < □ > < □ > < □ > < □ > < □ > < □ > < □ > < □ > < □ > < □ > < □ > < □ > < □ > < □ > < □ > < □ > < □ > < □ > < □ > < □ > < □ > < □ > < □ > < □ > < □ > < □ > < □ > < □ > < □ > < □ > < □ > < □ > < □ > < □ > < □ > < □ > < □ > < □ > < □ > < □ > < □ > < □ > < □ > < □ > < □ > < □ > < □ > < □ > < □ > < □ > < □ > < □ > < □ > < □ > < □ > < □ > < □ > < □ > < □ > < □ > < □ > < □ > < □ > < □ > < □ > < □ > < □ > < □ > < □ > < □ > < □ > < □ > < □ > < □ > < □ > < □ > < □ > < □ > < □ > < □ > < □ > < □ > < □ > < □ > < □ > < □ > < □ > < □ > < □ > < □ > < □ > < □ > < □ > < □ > < □ > < □ > < □ > < □ > < □ > < □ > < □ > < □ > < □ > < □ > < □ > < □ > < □ > < □ > < □ > < □ > < □ > < □ > < □ > < □ > < □ > < □ > < □ > < □ > < □ > < □ > < □ > < □ > < □ > < □ > < □ > < □ > < □ > < □ > < □ > < □ > < □ > < □ > < □ > < □ > < □ > < □ > < □ > < □ > < □ > < □ > < □ > < □ > < □ > < □ > < □ > <

Optimized Least-squares Monte Carlo (OLSM) for Measuring Counterparty Credit Exposure of American-style Options

> Kin Hung (Felix) Kan¹ Greg Frank³ Victor Mozgin³ Mark Reesor²

¹Department of Applied Mathematics ²Departments of Applied Mathematics and Statistical and Actuarial Sciences The University of Western Ontario ³Capital Markets Risk Management, CIBC

6th World Congress of the Bachelier Finance Society Toronto June 22 - 26, 2010

Concluding			Directions
------------	--	--	------------

▲ロト ▲帰ト ▲ヨト ▲ヨト - ヨ - の々ぐ

Introduction

- Least-squares Monte Carlo (LSM)
- Exposure Estimation by OLSM

OLSM

Outline

- Convergence Speedup
- Improving the fitness of the regression

3 Concluding Remarks and Future Directions

Introduction

< □ > < □ > < □ > < □ > < □ > < □ > < □ > < □ > < □ > < □ > < □ > < □ > < □ > < □ > < □ > < □ > < □ > < □ > < □ > < □ > < □ > < □ > < □ > < □ > < □ > < □ > < □ > < □ > < □ > < □ > < □ > < □ > < □ > < □ > < □ > < □ > < □ > < □ > < □ > < □ > < □ > < □ > < □ > < □ > < □ > < □ > < □ > < □ > < □ > < □ > < □ > < □ > < □ > < □ > < □ > < □ > < □ > < □ > < □ > < □ > < □ > < □ > < □ > < □ > < □ > < □ > < □ > < □ > < □ > < □ > < □ > < □ > < □ > < □ > < □ > < □ > < □ > < □ > < □ > < □ > < □ > < □ > < □ > < □ > < □ > < □ > < □ > < □ > < □ > < □ > < □ > < □ > < □ > < □ > < □ > < □ > < □ > < □ > < □ > < □ > < □ > < □ > < □ > < □ > < □ > < □ > < □ > < □ > < □ > < □ > < □ > < □ > < □ > < □ > < □ > < □ > < □ > < □ > < □ > < □ > < □ > < □ > < □ > < □ > < □ > < □ > < □ > < □ > < □ > < □ > < □ > < □ > < □ > < □ > < □ > < □ > < □ > < □ > < □ > < □ > < □ > < □ > < □ > < □ > < □ > < □ > < □ > < □ > < □ > < □ > < □ > < □ > < □ > < □ > < □ > < □ > < □ > < □ > < □ > < □ > < □ > < □ > < □ > < □ > < □ > < □ > < □ > < □ > < □ > < □ > < □ > < □ > < □ > < □ > < □ > < □ > < □ > < □ > < □ > < □ > < □ > < □ > < □ > < □ > < □ > < □ > < □ > < □ > < □ > < □ > < □ > < □ > < □ > < □ > < □ > < □ > < □ > < □ > < □ > < □ > < □ > < □ > < □ > < □ > < □ > < □ > < □ > < □ > < □ > < □ > < □ > < □ > < □ > < □ > < □ > < □ > < □ > < □ > < □ > < □ > < □ > < □ > < □ > < □ > < □ > < □ > < □ > < □ > < □ > < □ > < □ > < □ > < □ > < □ > < □ > < □ > < □ > < □ > < □ > < □ > < □ > < □ > < □ > < □ > < □ > < □ > < □ > < □ > < □ > < □ > < □ > < □ > < □ > < □ > < □ > < □ > < □ > < □ > < □ > < □ > < □ > < □ > < □ > < □ > < □ > < □ > < □ > < □ > < □ > < □ > < □ > < □ > < □ > < □ > < □ > < □ > < □ > < □ > < □ > < □ > < □ > < □ > < □ > < □ > < □ > < □ > < □ > < □ > < □ > < □ > < □ > < □ > < □ > < □ > < □ > < □ > < □ > < □ > < □ > < □ > < □ > < □ > < □ > < □ > < □ > < □ > < □ > < □ > < □ > < □ > < □ > < □ > < □ > < □ > < □ > < □ > < □ > < □ > < □ > < □ > < □ > < □ > < □ > < □ > < □ > < □ > < □ > < □ > < □ > < □ > < □ > < □ > < □ > < □ > < □ > < □ > < □ > < □ > < □ > < □ > <

Counterparty Exposure

- "Counterparty exposure is the larger of zero and the market value of an option that would be lost to the counterparty if the counterparty were to default and there were zero recovery."
- Market value of an option = (Risk-neutral) Option value corresponding to the real-world value of the underlying risk factors.

Outline	Introduction 00000	OLSM 0000000000000000	Concluding Remarks and Future Directions
Nested 3	Simulations		

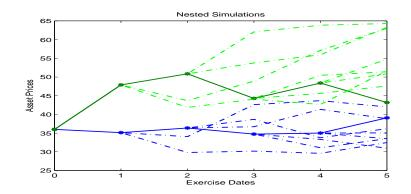


Figure: Nested simulations for estimating counterparty exposures.

◆□▶ ◆□▶ ◆臣▶ ◆臣▶ 臣 の�?

< □ > < □ > < □ > < □ > < □ > < □ > < □ > < □ > < □ > < □ > < □ > < □ > < □ > < □ > < □ > < □ > < □ > < □ > < □ > < □ > < □ > < □ > < □ > < □ > < □ > < □ > < □ > < □ > < □ > < □ > < □ > < □ > < □ > < □ > < □ > < □ > < □ > < □ > < □ > < □ > < □ > < □ > < □ > < □ > < □ > < □ > < □ > < □ > < □ > < □ > < □ > < □ > < □ > < □ > < □ > < □ > < □ > < □ > < □ > < □ > < □ > < □ > < □ > < □ > < □ > < □ > < □ > < □ > < □ > < □ > < □ > < □ > < □ > < □ > < □ > < □ > < □ > < □ > < □ > < □ > < □ > < □ > < □ > < □ > < □ > < □ > < □ > < □ > < □ > < □ > < □ > < □ > < □ > < □ > < □ > < □ > < □ > < □ > < □ > < □ > < □ > < □ > < □ > < □ > < □ > < □ > < □ > < □ > < □ > < □ > < □ > < □ > < □ > < □ > < □ > < □ > < □ > < □ > < □ > < □ > < □ > < □ > < □ > < □ > < □ > < □ > < □ > < □ > < □ > < □ > < □ > < □ > < □ > < □ > < □ > < □ > < □ > < □ > < □ > < □ > < □ > < □ > < □ > < □ > < □ > < □ > < □ > < □ > < □ > < □ > < □ > < □ > < □ > < □ > < □ > < □ > < □ > < □ > < □ > < □ > < □ > < □ > < □ > < □ > < □ > < □ > < □ > < □ > < □ > < □ > < □ > < □ > < □ > < □ > < □ > < □ > < □ > < □ > < □ > < □ > < □ > < □ > < □ > < □ > < □ > < □ > < □ > < □ > < □ > < □ > < □ > < □ > < □ > < □ > < □ > < □ > < □ > < □ > < □ > < □ > < □ > < □ > < □ > < □ > < □ > < □ > < □ > < □ > < □ > < □ > < □ > < □ > < □ > < □ > < □ > < □ > < □ > < □ > < □ > < □ > < □ > < □ > < □ > < □ > < □ > < □ > < □ > < □ > < □ > < □ > < □ > < □ > < □ > < □ > < □ > < □ > < □ > < □ > < □ > < □ > < □ > < □ > < □ > < □ > < □ > < □ > < □ > < □ > < □ > < □ > < □ > < □ > < □ > < □ > < □ > < □ > < □ > < □ > < □ > < □ > < □ > < □ > < □ > < □ > < □ > < □ > < □ > < □ > < □ > < □ > < □ > < □ > < □ > < □ > < □ > < □ > < □ > < □ > < □ > < □ > < □ > < □ > < □ > < □ > < □ > < □ > < □ > < □ > < □ > < □ > < □ > < □ > < □ > < □ > < □ > < □ > < □ > < □ > < □ > < □ > < □ > < □ > < □ > < □ > < □ > < □ > < □ > < □ > < □ > < □ > < □ > < □ > < □ > < □ > < □ > < □ > < □ > < □ > < □ > < □ > < □ > < □ > < □ > < □ > < □ > < □ > < □ > < □ > < □ > < □ > < □ > < □ > < □ > < □ > < □ > < □ > < □ > < □ > < □ > < □ > <

American Option Pricing

Definition: A contract that can be exercised at any time up to and including the expiration date at a specified strike price.

Value at time k:

$$B_k = \max_{\tau \in [k,...,N]} \mathbb{E}[e^{-r\tau} P_{\tau} | \mathcal{F}_k]$$

Recursive equations:

$$egin{aligned} & H_k = \mathbb{E}[e^{-r\Delta T}B_{k+1}|\mathcal{F}_k] \ & B_k = \max(H_k, P_k) \end{aligned}$$

where

- $au \in [k, \dots, N]$ is the stopping time;
- P_k is the option payoff;
- H_k is the continuation value, $H_N = 0$;
- *B_k* is the option value.

utline

Introduction

Least-squares Monte Carlo (LSM)

Continuation Value Estimation

- Simulate *M* sample paths to option maturity.
- Estimate the continuation value by cross-sectional linear regression.

$$e^{-r\Delta T} \tilde{B}^i_{k+1} = x^i_k \beta_k + \epsilon^i_k, \ i = 1, 2, ..., M,$$

where

- ϵ_k^i is a noice term; • \tilde{B}_{k+1}^i is the option value estimator; • x_k^i is a known row vector of basis functions;
- β_k is a column vector of regression coefficients.

Continuation value estimator

$$\tilde{H}_k^i = x_k^i \tilde{\beta}_k = x_k^i (X'X)^{-1} X' \tilde{B}$$



- \tilde{H}_k^i are used to make exercise decisions.
- If the option is not exercised, the continuation values are the discounted option values / cash flows.
- LSM estimators:

$$\tilde{H}_k^i = x_k^i \tilde{\beta}_k$$

$$\hat{H}_k^i = e^{-r\Delta T} \tilde{B}_{k+1}^i$$

◆□▶ ◆□▶ ◆ □▶ ◆ □▶ - □ - のへぐ

$$ilde{B}^i_k = \left\{ egin{array}{cc} \hat{H}^i_k & ext{if } ilde{H}^i_k > P^i_k \ P^i_k & ext{if } ilde{H}^i_k \leq P^i_k \end{array}
ight.$$
where $ilde{H}^i_N = \hat{H}^i_N = 0$.



- Simulate underlying stock prices under the risk-neutral measure.
- Perform LSM on these risk-neutral stock prices.
 Estimated continuation value function (CVF) obtained at every exercise opportunity.
- Simulate underlying stock prices under the real-world measure.
- Plug the real-world stock prices into the CVF to get the continuation values.
- Exposure is the maximum of the continuation value and the exercise value. Future exposures are set to zero after the exercise date.



American call option on a single stock with no dividend:

- Time to maturity: T = 2 (years)
- Strike price: K = 40
- Initial stock price: $S_0 = 36$
- Risk-free rate: r = 6% (annual, flat)
- Volatility: $\sigma = 40\%$ (annual)
- Real drift: $\mu = 20\%$ (annual)

Reasons:

- Exists an analytical solution for this option
- Optimal stopping time is the maturity date

< □ > < □ > < □ > < □ > < □ > < □ > < □ > < □ > < □ > < □ > < □ > < □ > < □ > < □ > < □ > < □ > < □ > < □ > < □ > < □ > < □ > < □ > < □ > < □ > < □ > < □ > < □ > < □ > < □ > < □ > < □ > < □ > < □ > < □ > < □ > < □ > < □ > < □ > < □ > < □ > < □ > < □ > < □ > < □ > < □ > < □ > < □ > < □ > < □ > < □ > < □ > < □ > < □ > < □ > < □ > < □ > < □ > < □ > < □ > < □ > < □ > < □ > < □ > < □ > < □ > < □ > < □ > < □ > < □ > < □ > < □ > < □ > < □ > < □ > < □ > < □ > < □ > < □ > < □ > < □ > < □ > < □ > < □ > < □ > < □ > < □ > < □ > < □ > < □ > < □ > < □ > < □ > < □ > < □ > < □ > < □ > < □ > < □ > < □ > < □ > < □ > < □ > < □ > < □ > < □ > < □ > < □ > < □ > < □ > < □ > < □ > < □ > < □ > < □ > < □ > < □ > < □ > < □ > < □ > < □ > < □ > < □ > < □ > < □ > < □ > < □ > < □ > < □ > < □ > < □ > < □ > < □ > < □ > < □ > < □ > < □ > < □ > < □ > < □ > < □ > < □ > < □ > < □ > < □ > < □ > < □ > < □ > < □ > < □ > < □ > < □ > < □ > < □ > < □ > < □ > < □ > < □ > < □ > < □ > < □ > < □ > < □ > < □ > < □ > < □ > < □ > < □ > < □ > < □ > < □ > < □ > < □ > < □ > < □ > < □ > < □ > < □ > < □ > < □ > < □ > < □ > < □ > < □ > < □ > < □ > < □ > < □ > < □ > < □ > < □ > < □ > < □ > < □ > < □ > < □ > < □ > < □ > < □ > < □ > < □ > < □ > < □ > < □ > < □ > < □ > < □ > < □ > < □ > < □ > < □ > < □ > < □ > < □ > < □ > < □ > < □ > < □ > < □ > < □ > < □ > < □ > < □ > < □ > < □ > < □ > < □ > < □ > < □ > < □ > < □ > < □ > < □ > < □ > < □ > < □ > < □ > < □ > < □ > < □ > < □ > < □ > < □ > < □ > < □ > < □ > < □ > < □ > < □ > < □ > < □ > < □ > < □ > < □ > < □ > < □ > < □ > < □ > < □ > < □ > < □ > < □ > < □ > < □ > < □ > < □ > < □ > < □ > < □ > < □ > < □ > < □ > < □ > < □ > < □ > < □ > < □ > < □ > < □ > < □ > < □ > < □ > < □ > < □ > < □ > < □ > < □ > < □ > < □ > < □ > < □ > < □ > < □ > < □ > < □ > < □ > < □ > < □ > < □ > < □ > < □ > < □ > < □ > < □ > < □ > < □ > < □ > < □ > < □ > < □ > < □ > < □ > < □ > < □ > < □ > < □ > < □ > < □ > < □ > < □ > < □ > < □ > < □ > < □ > < □ > < □ > < □ > < □ > < □ > < □ > < □ > < □ > < □ > < □ > < □ > < □ > < □ > < □ > < □ > < □ > < □ > <



- 10,000 sample paths (generated externally in practice)
- 40 equidistant time steps over 2 years
- Underlying asset prices follow Geometric Brownian motion (GBM) under risk-neutral (for estimating continuation value functions) and real-world (for calculating exposures) measures, respectively
- Basis functions used in regression are monomials up to the 3rd degree

< □ > < □ > < □ > < □ > < □ > < □ > < □ > < □ > < □ > < □ > < □ > < □ > < □ > < □ > < □ > < □ > < □ > < □ > < □ > < □ > < □ > < □ > < □ > < □ > < □ > < □ > < □ > < □ > < □ > < □ > < □ > < □ > < □ > < □ > < □ > < □ > < □ > < □ > < □ > < □ > < □ > < □ > < □ > < □ > < □ > < □ > < □ > < □ > < □ > < □ > < □ > < □ > < □ > < □ > < □ > < □ > < □ > < □ > < □ > < □ > < □ > < □ > < □ > < □ > < □ > < □ > < □ > < □ > < □ > < □ > < □ > < □ > < □ > < □ > < □ > < □ > < □ > < □ > < □ > < □ > < □ > < □ > < □ > < □ > < □ > < □ > < □ > < □ > < □ > < □ > < □ > < □ > < □ > < □ > < □ > < □ > < □ > < □ > < □ > < □ > < □ > < □ > < □ > < □ > < □ > < □ > < □ > < □ > < □ > < □ > < □ > < □ > < □ > < □ > < □ > < □ > < □ > < □ > < □ > < □ > < □ > < □ > < □ > < □ > < □ > < □ > < □ > < □ > < □ > < □ > < □ > < □ > < □ > < □ > < □ > < □ > < □ > < □ > < □ > < □ > < □ > < □ > < □ > < □ > < □ > < □ > < □ > < □ > < □ > < □ > < □ > < □ > < □ > < □ > < □ > < □ > < □ > < □ > < □ > < □ > < □ > < □ > < □ > < □ > < □ > < □ > < □ > < □ > < □ > < □ > < □ > < □ > < □ > < □ > < □ > < □ > < □ > < □ > < □ > < □ > < □ > < □ > < □ > < □ > < □ > < □ > < □ > < □ > < □ > < □ > < □ > < □ > < □ > < □ > < □ > < □ > < □ > < □ > < □ > < □ > < □ > < □ > < □ > < □ > < □ > < □ > < □ > < □ > < □ > < □ > < □ > < □ > < □ > < □ > < □ > < □ > < □ > < □ > < □ > < □ > < □ > < □ > < □ > < □ > < □ > < □ > < □ > < □ > < □ > < □ > < □ > < □ > < □ > < □ > < □ > < □ > < □ > < □ > < □ > < □ > < □ > < □ > < □ > < □ > < □ > < □ > < □ > < □ > < □ > < □ > < □ > < □ > < □ > < □ > < □ > < □ > < □ > < □ > < □ > < □ > < □ > < □ > < □ > < □ > < □ > < □ > < □ > < □ > < □ > < □ > < □ > < □ > < □ > < □ > < □ > < □ > < □ > < □ > < □ > < □ > < □ > < □ > < □ > < □ > < □ > < □ > < □ > < □ > < □ > < □ > < □ > < □ > < □ > < □ > < □ > < □ > < □ > < □ > < □ > < □ > < □ > < □ > < □ > < □ > < □ > < □ > < □ > < □ > < □ > < □ > < □ > < □ > < □ > < □ > < □ > < □ > < □ > < □ > < □ > < □ > < □ > < □ > < □ > < □ > < □ > < □ > < □ > < □ > < □ > < □ > < □ > < □ > < □ > < □ > < □ > < □ > < □ > < □ > < □ > < □ > <

• 20 independent replications

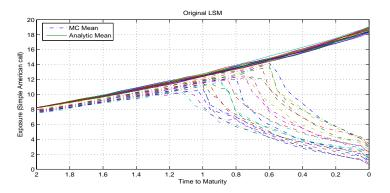


Figure: Exposure versus Time-to-Maturity. 20 Monte Carlo and 20 analytic mean exposures.

◆□ > ◆□ > ◆豆 > ◆豆 > ̄豆 = つへぐ

▲ロト ▲帰ト ▲ヨト ▲ヨト - ヨ - の々ぐ

OLSM

Convergence Speedup

Variance Reduction

- Antithetic variates: Applied to the 'exposure' paths.
- Inner control variates: Applied to the response variables in the regression at each exercise opportunity. The control variates are martingales related to monomials up to the 3^{rd} degree.
- Both techniques are effective, but aren't helpful in reducing regression error.

 Concluding Remarks and Future Direction 	Conc				Future	Direction
---	------	--	--	--	--------	-----------

OLSM Convergence Speedup

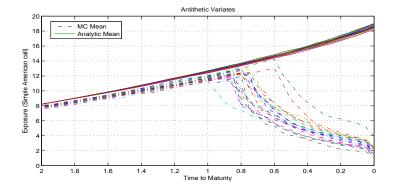


Figure: Antithetic variates are used on the 'exposure' paths.

A D > A P > A D > A D > э

Concluding		Future Directions
------------	--	-------------------

・ロト ・聞ト ・ヨト ・ヨト

э

590



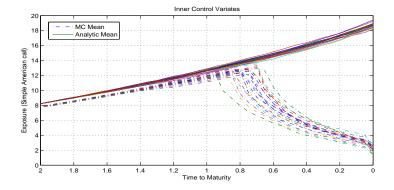


Figure: Inner control variates are used in estimating continuation value functions.

Concluding			Directions
------------	--	--	------------

 Outline
 Introduction
 OLSM
 CO

 Convergence Speedup
 Convergence Speedup<

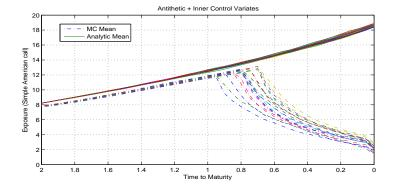


Figure: Both antithetic and inner control variates are used.

▲ロト ▲圖 ト ▲ 臣 ト ▲ 臣 ト ○ 臣 - のへで

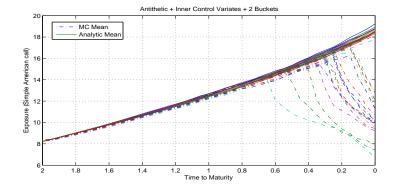
(日)

Improving the fitness of the regression

Multiple Bucketing

- Multiple Bucketing = Piecewise Linear Regression
- The continuation value function is smoother at the beginning and is less smooth near the maturity date.
- Implications: Use 'one' bucket at the beginning, two buckets thereafter.

Improving the fitness of the regression



OLSM

Figure: Two buckets are used, where the bucket boundary is the strike price.

◆□ > ◆□ > ◆豆 > ◆豆 > ̄豆 = つへで

Outline		OLSM ○○○○○○●○○○○○○○○	Concluding Remarks and Future Directions
Improving the fitness of t	he regression		
Comments			

- The use of the in-the-money (ITM) and out-of-the-money (OTM) buckets significantly improves the convergence of the exposures.
- Inaccurate exposures near the maturity are attributed to the extrapolation error in the regression for large stock prices.

▲ロト ▲帰ト ▲ヨト ▲ヨト - ヨ - の々ぐ

• Initial state dispersion can help avoid this error.

Outline

Introducti

Concluding Remarks and Future Directions

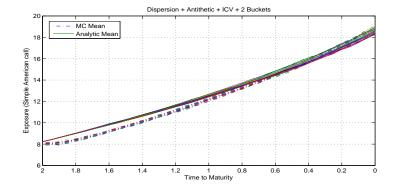
(日)

Improving the fitness of the regression

Initial State Dispersion

- Allocate the initial states using the ratio 4:2:4 to (10,80),(80,300) and (300,460); the initial states are equally-spaced within each region
- Regions chosen based on the distribution of the underlying asset prices under risk-neutral and real-world measures

Improving the fitness of the regression



OLSM

Figure: Two buckets are used, where the bucket boundary is the strike price. Initial states are dispersed based on the ratio 4:2:4 to (10,80),(80,300) and (300,460).

◆□ > ◆□ > ◆豆 > ◆豆 > ̄豆 _ のへぐ

Outline		OLSM 000000000000000000000000000000000000	Concluding Remarks and Future Directions
Improving the fitne	ess of the regression		
Commer	nts		

- Benefits: More accurate exposures near the maturity
- Drawbacks: Larger errors in the exposures in the short term.

◆□▶ ◆□▶ ◆三▶ ◆三▶ 三回 • のへ⊙

• Solution: Use a larger bucket at the beginning.

Outline

Introduction

Improving the fitness of the regression

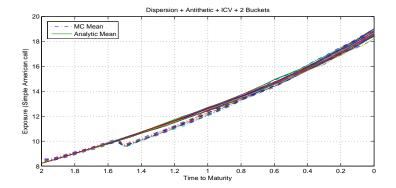


Figure: Two buckets are used, where the bucket boundary is 100 for the first quarter of the option's life, and is the strike price thereafter. Initial states are dispersed based on the ratio 4:2:4 to (10,80),(80,300) and (300,460).

Outline		OLSM 000000000000000000000000000000000000	Concluding Remarks and Future Directions
Improving the fitr	ness of the regression		
Caution	!		

• The success of using 'one' bucket in the first quarter tempts us to use it for a longer period, say, half of the maturity. However, that does not necessarily give a better result as the smoothness of the continuation-value curve fades with time.

▲ロト ▲帰ト ▲ヨト ▲ヨト - ヨ - の々ぐ

Outline

Introdu

Concluding Remarks and Future Directions

Improving the fitness of the regression

97.5% Exposure Quantiles

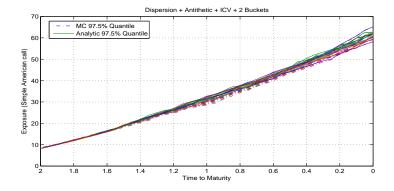


Figure: Two buckets are used, where the bucket boundary is 100 for the first quarter of the option's life, and is the strike price thereafter. Initial states are dispersed based on the ratio 4:2:4 to (10,80),(80,300) and (300,460).

Outline		OLSM 000000000000000	Concluding Remarks and Future Directions
Improving the fitn	less of the regression		
Comme	nts		

- For the first quarter, apparently, the 97.5% quantiles of the simulated exposures are perfect!
- The errors of the 97.5% quantiles are well within 10% near the maturity.

▲□▶ ▲□▶ ▲目▶ ▲目▶ - 目 - のへで

Introductio

OLSM 000000000000000

▲ロト ▲帰ト ▲ヨト ▲ヨト - ヨ - の々ぐ

Improving the fitness of the regression

OLSM in a Nutshell

- Antithetic variates for 'exposure' paths.
- Inner control variates for 'estimation' paths.
- Two buckets, where the bucket boundaries are [100,40,40,40] for the four quarters, respectively.
- Initial states dispersed based on the ratio 4:2:4 to (10,80),(80,300) and (300,460).

< □ > < □ > < □ > < □ > < □ > < □ > < □ > < □ > < □ > < □ > < □ > < □ > < □ > < □ > < □ > < □ > < □ > < □ > < □ > < □ > < □ > < □ > < □ > < □ > < □ > < □ > < □ > < □ > < □ > < □ > < □ > < □ > < □ > < □ > < □ > < □ > < □ > < □ > < □ > < □ > < □ > < □ > < □ > < □ > < □ > < □ > < □ > < □ > < □ > < □ > < □ > < □ > < □ > < □ > < □ > < □ > < □ > < □ > < □ > < □ > < □ > < □ > < □ > < □ > < □ > < □ > < □ > < □ > < □ > < □ > < □ > < □ > < □ > < □ > < □ > < □ > < □ > < □ > < □ > < □ > < □ > < □ > < □ > < □ > < □ > < □ > < □ > < □ > < □ > < □ > < □ > < □ > < □ > < □ > < □ > < □ > < □ > < □ > < □ > < □ > < □ > < □ > < □ > < □ > < □ > < □ > < □ > < □ > < □ > < □ > < □ > < □ > < □ > < □ > < □ > < □ > < □ > < □ > < □ > < □ > < □ > < □ > < □ > < □ > < □ > < □ > < □ > < □ > < □ > < □ > < □ > < □ > < □ > < □ > < □ > < □ > < □ > < □ > < □ > < □ > < □ > < □ > < □ > < □ > < □ > < □ > < □ > < □ > < □ > < □ > < □ > < □ > < □ > < □ > < □ > < □ > < □ > < □ > < □ > < □ > < □ > < □ > < □ > < □ > < □ > < □ > < □ > < □ > < □ > < □ > < □ > < □ > < □ > < □ > < □ > < □ > < □ > < □ > < □ > < □ > < □ > < □ > < □ > < □ > < □ > < □ > < □ > < □ > < □ > < □ > < □ > < □ > < □ > < □ > < □ > < □ > < □ > < □ > < □ > < □ > < □ > < □ > < □ > < □ > < □ > < □ > < □ > < □ > < □ > < □ > < □ > < □ > < □ > < □ > < □ > < □ > < □ > < □ > < □ > < □ > < □ > < □ > < □ > < □ > < □ > < □ > < □ > < □ > < □ > < □ > < □ > < □ > < □ > < □ > < □ > < □ > < □ > < □ > < □ > < □ > < □ > < □ > < □ > < □ > < □ > < □ > < □ > < □ > < □ > < □ > < □ > < □ > < □ > < □ > < □ > < □ > < □ > < □ > < □ > < □ > < □ > < □ > < □ > < □ > < □ > < □ > < □ > < □ > < □ > < □ > < □ > < □ > < □ > < □ > < □ > < □ > < □ > < □ > < □ > < □ > < □ > < □ > < □ > < □ > < □ > < □ > < □ > < □ > < □ > < □ > < □ > < □ > < □ > < □ > < □ > < □ > < □ > < □ > < □ > < □ > < □ > < □ > < □ > < □ > < □ > < □ > < □ > < □ > < □ > < □ > < □ > < □ > < □ > < □ > < □ > < □ > < □ > < □ > < □ > < □ > < □ > < □ > < □ > < □ > < □ > < □ > < □ > < □ > < □ > < □ > < □ > < □ > < □ > < □ > < □ > < □ > < □ > < □ > < □ > < □ > <

Concluding Remarks

- OLSM generates more reasonable exposures over the option's whole life
- Multiple bucketing and initial state dispersion significantly improve the accuracy of the estimated exposures near the maturity.
- OLSM is easily applicable to higher dimensional problems that might involve more complex payoff functions, stochastic interest rates and stochastic volatility processes for underlying risk factors

Outline		OLSM 000000000000000000000000000000000000	Concluding Remarks and Future Directions
Future [Directions		

- Develop a systematic method to pick the bucket boundaries.
- Explore other ways to disperse the initial states that would reduce exposure variance, while maintaining the same accuracy.

< □ > < □ > < □ > < □ > < □ > < □ > < □ > < □ > < □ > < □ > < □ > < □ > < □ > < □ > < □ > < □ > < □ > < □ > < □ > < □ > < □ > < □ > < □ > < □ > < □ > < □ > < □ > < □ > < □ > < □ > < □ > < □ > < □ > < □ > < □ > < □ > < □ > < □ > < □ > < □ > < □ > < □ > < □ > < □ > < □ > < □ > < □ > < □ > < □ > < □ > < □ > < □ > < □ > < □ > < □ > < □ > < □ > < □ > < □ > < □ > < □ > < □ > < □ > < □ > < □ > < □ > < □ > < □ > < □ > < □ > < □ > < □ > < □ > < □ > < □ > < □ > < □ > < □ > < □ > < □ > < □ > < □ > < □ > < □ > < □ > < □ > < □ > < □ > < □ > < □ > < □ > < □ > < □ > < □ > < □ > < □ > < □ > < □ > < □ > < □ > < □ > < □ > < □ > < □ > < □ > < □ > < □ > < □ > < □ > < □ > < □ > < □ > < □ > < □ > < □ > < □ > < □ > < □ > < □ > < □ > < □ > < □ > < □ > < □ > < □ > < □ > < □ > < □ > < □ > < □ > < □ > < □ > < □ > < □ > < □ > < □ > < □ > < □ > < □ > < □ > < □ > < □ > < □ > < □ > < □ > < □ > < □ > < □ > < □ > < □ > < □ > < □ > < □ > < □ > < □ > < □ > < □ > < □ > < □ > < □ > < □ > < □ > < □ > < □ > < □ > < □ > < □ > < □ > < □ > < □ > < □ > < □ > < □ > < □ > < □ > < □ > < □ > < □ > < □ > < □ > < □ > < □ > < □ > < □ > < □ > < □ > < □ > < □ > < □ > < □ > < □ > < □ > < □ > < □ > < □ > < □ > < □ > < □ > < □ > < □ > < □ > < □ > < □ > < □ > < □ > < □ > < □ > < □ > < □ > < □ > < □ > < □ > < □ > < □ > < □ > < □ > < □ > < □ > < □ > < □ > < □ > < □ > < □ > < □ > < □ > < □ > < □ > < □ > < □ > < □ > < □ > < □ > < □ > < □ > < □ > < □ > < □ > < □ > < □ > < □ > < □ > < □ > < □ > < □ > < □ > < □ > < □ > < □ > < □ > < □ > < □ > < □ > < □ > < □ > < □ > < □ > < □ > < □ > < □ > < □ > < □ > < □ > < □ > < □ > < □ > < □ > < □ > < □ > < □ > < □ > < □ > < □ > < □ > < □ > < □ > < □ > < □ > < □ > < □ > < □ > < □ > < □ > < □ > < □ > < □ > < □ > < □ > < □ > < □ > < □ > < □ > < □ > < □ > < □ > < □ > < □ > < □ > < □ > < □ > < □ > < □ > < □ > < □ > < □ > < □ > < □ > < □ > < □ > < □ > < □ > < □ > < □ > < □ > < □ > < □ > < □ > < □ > < □ > < □ > < □ > < □ > < □ > < □ > < □ > < □ > < □ > < □ > < □ > < □ > < □ > < □ > < □ > < □ > < □ > < □ > < □ > < □ > < □ > < □ > < □ > <

Outline	Introduction 00000	OLSM 0000000000000000	Concluding Remarks and Future Directions

Thank you for your attention!

Questions or comments?

◆□▶ ◆□▶ ◆臣▶ ◆臣▶ 臣 のへぐ