D. Filipović

Variand

Quadration Term Structures

Quadration (Pearson Diffusion

Model Estimation

Quadratic Variance Swap Models Theory and Evidence

Damir Filipović

Swiss Finance Institute Ecole Polytechnique Fédérale de Lausanne

(joint with Elise Gourier and Loriano Mancini)

6th World Congress of the Bachelier Finance Society Toronto, 26 June 2010 D. Filipović

ÉCOLE PO FÉDÉRALE English

SWISS FINANCE INSTITUTE AT EPFL

ÉCOLE POLYTECHNIQUE FÉDÉRALE DE LAUSANNE SWISSQUOTE CONFERENCE

EPFL > CDM > Swiss Finance Ins... > EVENTS > Swissquote Confer...

Swissquote Conference on Interest Rate and Credit Risk

Date: Thursday 28th and Friday 29th October 2010

Venue: Ecole Polytechnique Fédérale de Lausanne (EPFL), Switzerland

Scope: Interest rate and credit risk constitute the major risk sources for banks, insurance companies, and other financial institutions. This conference brings together different perspectives and tools for the valuation and managing of these risks. It addresses academics and practitioners, and shall foster the interaction between individuals and across institutions.

Speakers include:

- Tomas Björk (Stockholm School of Economics)
- Giovanni Cesari (UBS)
- · Pierre Collin-Dufresne (Columbia University)
- Rama Cont (University Paris 6)
- Jean-Pierre Danthine (Swiss National Bank)
- · Mark Davis (Imperial College)
- David Lando (Copenhagen Business School)
- Alex Lipton (Bank of America Merrill Lynch and Imperial College)
- Dilip Madan (University of Maryland)
- Fabio Mercurio (Bloomberg)
- Antoon Pelsser (Maastricht University)
- Kenneth Singleton (Stanford University)

Scientific Committee: Tomas Björk (Stockholm School of Economics), Mark Davis (Imperial College), Damir Filipovic (EPFL), David Lando (Copenhagen Business School), Wolfgang Runggaldier (University of Padova), Kenneth Singleton (Stanford University)

- 1 Variance Swaps
- Quadratic Term Structures
- 3 Quadratic (Pearson) Diffusions
- 4 Model Estimation

Realized Variance

- Filtered probability space $(\Omega, \mathcal{F}, (\mathcal{F}_t)_{t \geq 0}, \mathbb{Q})$
- Price process (e.g. S&P 500 index): semimartingale S
- Annualized realized variance on $t = t_0 < \cdots < t_k = T$:

$$RV_{t,T}^2 = \frac{k}{n} \sum_{i=1}^{k} \left(\log \frac{S_{t_i}}{S_{t_{i-1}}} \right)^2$$

where n = number of trading days per year

• Approximate by quadratic variation, for $k \to \infty$:

$$\sum_{i=1}^k \left(\log \frac{S_{t_i}}{S_{t_{i-1}}}\right)^2 \to [\log S]_{\mathcal{T}} - [\log S]_t$$

Justified for daily sampling

Variance Swaps

A variance swap initiated at t with maturity T pays

$$\mathrm{RV}_{t,T}^2 - \mathrm{VS}_{t,T}^2$$

- $VS_{t,T}^2 = \text{variance swap rate fixed at } t$
- Assume deterministic risk-free rate *r*:

$$VS_{t,T}^2 = \frac{1}{T-t} \mathbb{E}_{\mathbb{Q}} \left[[\log S]_T - [\log S]_t \mid \mathcal{F}_t \right]$$

 Provides hedging instrument against volatility increases, which often coincide with drops of stock prices

S-Characteristics

Assume

$$\frac{dS_t}{S_{t-}} = r_t dt + \sigma_t dW_t + \int_{\mathbb{R}} (e^x - 1) (\mu(dt, dx) - \nu_t(dx) dt)$$

• In particular,

$$\Delta \log S_t = \int_{\mathbb{R}} x \, \mu(dt, dx)$$

Hence

$$[\log S]_T - [\log S]_t = \int_t^T \sigma_s^2 ds + \int_t^T \int_{\mathbb{R}} x^2 \, \mu(ds, dx)$$

Model-Free Replication

Britten-Jones and Neuberger [2], Jiang and Tian [11],
 Carr and Wu [4], a.o. showed:

$$[\log S]_{T} - [\log S]_{t}$$

$$= \int_{0}^{F_{t}} \frac{2}{K^{2}} (K - S_{T})^{+} dK + \int_{F_{t}}^{\infty} \frac{2}{K^{2}} (S_{T} - K)^{+} dK$$

$$+ 2 \int_{t}^{T} \left(\frac{1}{F_{s-}} - \frac{1}{F_{t}} \right) dF_{s}$$

$$- 2 \int_{t}^{T} \int_{\mathbb{R}} \left(e^{x} - 1 - x - \frac{x^{2}}{2} \right) \mu(ds, dx)$$

• $F_t = S_t/P(t, T) = T$ -futures price of S

Model-Free Valuation

Taking Q-expectation:

$$VS_{t,T}^2 = \frac{2}{T-t} \int_0^\infty \frac{\Theta_t(K,T)}{P(t,T)K^2} dK + \epsilon$$

with error term

$$\epsilon = -rac{2}{T-t}\mathbb{E}_{\mathbb{Q}}\left[\int_{t}^{T}\int_{\mathbb{R}}\left(\mathrm{e}^{\mathsf{x}}-1-\mathsf{x}-rac{\mathsf{x}^{2}}{2}
ight)
u_{\mathsf{s}}(\mathit{dx})\mathit{ds}\mid\mathcal{F}_{t}
ight]$$

• $\Theta_t(K,T)$ = out-of-the-money option price

Quadrati (Pearson Diffusion

Model Estimation



Chicago Board Options Exchange Volatility Index (VIX)

$$\mathrm{VIX}_t = \sqrt{\mathit{VS}^2_{t,t+30~\mathrm{days}}} \times 100\, [\%]$$

calculated as weighted blend of options on S&P 500 index

- Introduced in 1993, revised in 2003
- Industry benchmark for market volatility

D. Filipović

Variance Swaps

Quadratic Term

Quadrati (Pearson Diffusion

Model Estimation

Term-Structure Models

OTC variance swaps at many different maturities available
 design and estimate term-structure models of variance
 swap rates and risk premiums!

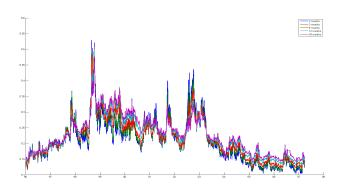


Figure: Variance swap rates $\sqrt{VS_{t,t+\tau}^2}$ on the S&P 500 index from Jan 4, 1996 to Apr 2, 2007. Source: Bloomberg

Forward Variance

Define the forward variance

$$f(t, T) = \mathbb{E}_{\mathbb{Q}}\left[\sigma_T^2 + \int_{\mathbb{R}} x^2 \, \nu_T(dx) \mid \mathcal{F}_t\right]$$

Then the variance swap rates equal

$$VS_{t,T}^{2} = \frac{1}{T-t} \mathbb{E}_{\mathbb{Q}} \left[\int_{t}^{T} \sigma_{s}^{2} ds + \int_{t}^{T} \int_{\mathbb{R}} x^{2} \mu(ds, dx) \mid \mathcal{F}_{t} \right]$$
$$= \frac{1}{T-t} \int_{t}^{T} f(t, s) ds$$

• The spot variance is

$$v_t = \lim_{T \perp t} VS_{t,T}^2 = f(t,t)$$

• Note the analogy to yields vs. forward rates

D. Filipović

Variance Swaps

Quadratic Term Structures

Quadratio (Pearson) Diffusions

Model Estimation

Term-Structure Models: Program

- Exogenous (factor) model of f(t, T), or v_t , under $\mathbb P$ and $\mathbb Q$
- Define index Q-dynamics . . .

$$\frac{dS_t}{S_{t-}} = r_t dt + \sigma_t dW_t + \int \left(e^{\delta_t(\xi)} - 1\right) \left(\mu(dt, d\xi) - \nu_t(d\xi)dt\right)$$

... such that spot variance satisfies

$$v_t = \sigma_t^2 + \int \delta_t(\xi)^2 \, \nu_t(d\xi)$$

and

$$d[v, \log S]_t \le 0$$
 ("leverage effect")

• E.g. Buehler [3], Egloff et al. [9], Cont and Kokholm [7], a.o.

Quadration (Pearson)
Diffusion

Model Estimation

Factor Model

· Forward variance factor model

$$f(t,T) = g(T-t,X_t)$$

- State space $\mathcal{X} \subseteq \mathbb{R}$ open
- Jump-diffusion state process

$$dX_t = b(X_t)dt + \Sigma(X_t)dW_t + \int_{\mathbb{R}} \xi(\mu(dt, d\xi) - \nu(X_{t-}, d\xi)dt)$$

• b, Σ , γ , g nice enough ...in particular linear growth

$$b(x)^2 + \Sigma(x)^2 + \int_{\mathbb{R}} \xi^2 \nu(x, d\xi) \le K(1 + x^2)$$

Quadratic Term Structure

Theorem 2.1.

The forward variance model admits a quadratic term structure:

$$g(t,x) = \phi(t) + \psi(t)x + \pi(t)x^2$$

if (and essentially only if) the state process X is quadratic:

$$b(x) = b + \beta x$$

$$\Sigma^{2}(x) = a + \alpha x + Ax^{2}$$

$$\nu(x, d\xi) = n(d\xi) + \nu(d\xi)x + N(d\xi)x^{2}.$$

Moreover, . . .

Quadratic Term Structure

Theorem 2.1 (cont'd).

... the functions ϕ , ψ , π satisfy the linear ODE

$$\frac{d}{dt} \begin{pmatrix} \phi \\ \psi \\ \pi \end{pmatrix} = \begin{pmatrix} 0 & b & a + \int_{\mathbb{R}} \xi^2 \, n(d\xi) \\ 0 & \beta & 2b + \alpha + \int_{\mathbb{R}} \xi^2 \, \nu(d\xi) \\ 0 & 0 & 2\beta + A + \int_{\mathbb{R}} \xi^2 \, N(d\xi) \end{pmatrix} \begin{pmatrix} \phi \\ \psi \\ \pi \end{pmatrix}$$

with initials ϕ_0 , ψ_0 , π_0 determined by the spot variance function

$$g_0(x) \equiv g(0,x) = \phi_0 + \psi_0 x + \pi_0 x^2.$$

Variance

Quadratic Term Structures

Quadratio (Pearson) Diffusions

Model Estimation • Kolmogorov backward equation:

$$\frac{\partial g(t,x)}{\partial t} = b(x)\frac{\partial g(t,x)}{\partial x} + \frac{1}{2}\Sigma^{2}(x)\frac{\partial^{2}g(t,x)}{\partial x^{2}} + \int_{\mathbb{R}} \left(g(t,x+\xi) - g(t,x) - \frac{\partial g(t,x)}{\partial x}\xi\right)\nu(x,d\xi)$$

Reads here:

$$\phi'(t) + \psi'(t)x + \pi'(t)x^{2} = b(x)(\psi(t) + 2\pi(t)x) + \Sigma^{2}(x)\pi(t)$$

$$+ \int_{\mathbb{R}} \pi(t)\xi^{2} \nu(x, d\xi)$$

$$= \psi(t)\mathbf{P}_{1}(x) + \pi(t)\mathbf{P}_{2}(x)$$

Swaps Quadratic

Term Structures

(Pearson Diffusion

Model Estimation Hence

$$\begin{aligned} \mathbf{P_1}(\mathbf{x}) &= b(\mathbf{x}) \\ \mathbf{P_2}(\mathbf{x}) &= 2b(\mathbf{x})\mathbf{x} + \mathbf{\Sigma}^2(\mathbf{x}) + \int_{\mathbb{R}} \xi^2 \, \nu(\mathbf{x}, d\xi) \end{aligned}$$

are quadratic polynomials in x

- Necessity follows for diffusion case $(\nu(x, d\xi) = 0)$
- Separate terms in 1, x, x^2 yields the result

Quadratic Processes

Theorem 2.2.

The process X is quadratic if and only if

$$\mathbb{E}\left[X_t^n \mid X_0 = x\right] = \sum_{k=0}^n M_{kn}(t) x^k$$

for all $n \ge 0$. Moreover, the $(n+1) \times (n+1)$ -matrix M solves the ODE

$$\frac{d}{dt}M(t) = BM(t)$$
$$M(0) = Id$$

That is, $M(t) = e^{Bt}$, where . . .

Quadration (Pearson)
Diffusions

Model Estimation

Quadratic Processes

Theorem 2.2 (cont'd).

... the matrix B is upper triangular, and reads for the diffusion case (for simplicity):

$$B = \begin{pmatrix} \mathbf{0} & \mathbf{b} & \mathbf{2}\frac{\mathbf{a}}{2} & 0 & \cdots & 0 \\ \mathbf{0} & \beta & \mathbf{2}\left(\mathbf{b} + \frac{\alpha}{2}\right) & 3 \cdot 2\frac{\mathbf{a}}{2} & 0 & \vdots \\ \mathbf{0} & \mathbf{0} & \mathbf{2}\left(\beta + \frac{\mathbf{A}}{2}\right) & 3\left(b + 2\frac{\alpha}{2}\right) & \ddots & 0 \\ 0 & 0 & 0 & 3\left(\beta + 2\frac{A}{2}\right) & \ddots & n(n-1)\frac{\mathbf{a}}{2} \\ \vdots & & & 0 & \ddots & n\left(b + (n-1)\frac{\alpha}{2}\right) \\ 0 & & \dots & & 0 & n\left(\beta + (n-1)\frac{A}{2}\right) \end{pmatrix}$$

• Zhou [13], Forman and Sørensen [10], Cuchiero et al. [8]

Eigenpolynomials and Moments

Spectral decomposition

$$B = S \operatorname{diag}(\lambda_0, \ldots, \lambda_n) S^{-1}$$

with eigenvalues $\lambda_k = B_{kk}$, $k = 0, \dots, n$

• Gives eigenpolynomials $p_k(x) = \sum_{j=0}^k S_{jk} x^j$ s.t.

$$\mathbb{E}\left[p_k(X_t)\mid X_0=x\right]=\mathrm{e}^{\lambda_k t}p_k(x),\quad k=0,\ldots,n$$

• Stationary moments given by first row of S^{-1} :

$$\mathbb{E}\left[X_t^k\right] = S_{0k}^{-1}, \quad k = 0, \dots, n$$

Very efficiently computable! (e.g. with Mathematica)

D. Filipović

Swaps

Quadratic Term Structures

Quadration (Pearson)
Diffusions

Model Estimation

Quadratic Interest Rate vs. Variance Swap Models

• An interest rate factor model r = r(X) admits a quadratic term structure if

$$\mathbb{E}\left[\mathrm{e}^{-\int_0^t r(X_s)ds}\mid X_0=x\right]=\mathrm{e}^{\Phi(t)+\Psi(t)x+\Pi(t)x^2}$$

- Ahn, Dittmar, and Gallant [1], Leippold and Wu [12], a.o.
- Chen, Filipović, and Poor [5]: the only (!) consistent jump-diffusion state process *X* is Gaussian

$$dX_t = (b + \beta X_t) dt + \sum dW_t$$

 Quadratic variance swap term-structure models are much more flexible!

D. Filipović

Variance

Quadratic Term Structures

Quadrati (Pearson Diffusion

Model Estimation

Model Identification

 The quadratic property of X is invariant w.r.t. affine transformations

$$X \mapsto c + \gamma X$$

 Can be offset with affine transformation of the quadratic forward variance function:

$$\phi + \psi x + \pi x^2 \rightsquigarrow (\phi + \psi c + \pi c^2) + (\psi \gamma + 2\pi \gamma) x + \pi \gamma^2 x^2$$

 Need canonical representation of X for econometric model identification!

Canonical Representation

• Forman and Sørensen [10]

Theorem 3.1.

Denote by $D = \alpha^2 - 4aA$ the discriminant of the diffusion function of the quadratic diffusion process

$$dX_t = (b + \beta X_t) dt + \sqrt{a + \alpha X_t + AX_t^2} dW_t.$$

Suppose A > 0. Then X falls in one of the following three equivalence classes . . .

Class 1: D < 0

- State space $\mathcal{X} = \mathbb{R}$
- Canonical representative:

$$dX_t = (b + \beta X_t)dt + \sqrt{1 + AX_t^2} dW_t$$

for $b \geq 0$ and $\beta \in \mathbb{R}$

• If $\beta < 0$: \exists stationary density

$$\mu(x) \propto \left(1 + Ax^2
ight)^{eta/A-1} \, \exp\left[rac{2b}{\sqrt{A}} rctan[\sqrt{A}x]
ight]$$

(Pearson's type IV, or skew t-distribution)

• For $A \rightarrow 0$: Gaussian limit with stationary density

$$\mu(x) \propto \exp\left[2bx + \beta x^2\right]$$

- State space $\mathcal{X}=(0,\infty)$
- Canonical representative:

$$dX_t = (b + \beta X_t)dt + \sqrt{AX_t^2} dW_t$$

for $b \geq 0$ and $\beta \in \mathbb{R}$

• If b > 0 and $\beta < 0$: \exists stationary density

$$\mu(x) \propto x^{2\beta/A-2} \exp\left[-\frac{2b}{Ax}\right]$$

(inverse Gamma distribution)

Also called GARCH diffusion

Quadratic (Pearson) Diffusions

Model Estimation

Class 3: D > 0

- State space $\mathcal{X}=(0,\infty)$
- Canonical representative:

$$dX_t = (b + \beta X_t)dt + \sqrt{X_t + AX_t^2} dW_t$$

for $b \geq \frac{1}{2}$ and $\beta \in \mathbb{R}$

• If β < 0: \exists stationary density

$$\mu(x) \propto x^{2b-1} (1 + Ax)^{2\beta/A - 2b - 1}$$

(scaled F-distribution)

• For $A \rightarrow 0$: affine limit case with stationary density

$$\mu(x) \propto x^{2b-1} \exp[2\beta x]$$

(Gamma distribution)

Measure Change

• Aim: equivalent change of measure $\mathbb{Q} \sim \mathbb{P}$ preserving quadratic property of X:

$$\begin{split} dX_t &= \left(b^{\mathbb{Q}} + \beta^{\mathbb{Q}} X_t\right) dt \\ &+ \sqrt{a + \alpha X_t + A X_t^2} \underbrace{\left(dW_t + \frac{\ell + \lambda X_t}{\sqrt{a + \alpha X_t + A X_t^2}} dt\right)}_{=dW_t^{\mathbb{Q}}} \end{split}$$

With return variance risk premium parameters

$$\ell = b - b^{\mathbb{Q}}, \quad \lambda = \beta - \beta^{\mathbb{Q}}$$

- Problem: Novikov's condition fails in general
- But equivalent measure change works here, due to ...

D. Filipović

Varian Swaps

Quadratio Term

Quadratic (Pearson) Diffusions

Model Estimation

... Measure Change Theorem

Theorem 3.2 (Cheridito, Filipović, and Yor [6]).

Let b, σ , λ be locally bounded functions on \mathcal{X} , and

$$X_t = X_0 + \int_0^t b(X_s) ds + \int_0^t \Sigma(X_s) dW_s.$$

Assume that the martingale problem for

$$\widetilde{\mathcal{A}}f(x) = (b(x) + \Sigma(x)\lambda(\mathbf{x}))f'(x) + \frac{1}{2}\Sigma(x)^2f''(x)$$

is well posed in \mathcal{X} . Then stochastic exponential

$$\mathcal{E}_t(\lambda(\mathbf{X})^{\top} \bullet W) = \exp\left(\int_0^t \lambda(\mathbf{X}_s)^{\top} dW_s - \frac{1}{2} \int_0^t \|\lambda(\mathbf{X}_s)\|^2 ds\right)$$

is a martingale.

D. Filipović

Varian

Quadratic Term

Quadratic (Pearson) Diffusions

Model Estimation

Application: Martingality of S

• Recall quadratic state process

$$dX_t = (b + \beta X_t) dt + \sqrt{a + \alpha X_t + AX_t^2} dW_t^{1}$$

• Let $\rho: \mathcal{X} \to [-1,1]$ be Lipschitz and s.t. for some $x^* > 0$:

$$\rho(x) \begin{cases} \leq 0, & x \geq x^*, \\ \geq 0, & x \leq -x^* \end{cases}$$

Model the discounted S&P 500 index process as

$$\frac{dS_t}{S_t} = \sqrt{g_0(X_t)} \left(\rho(X_t) \, dW_t^1 + \sqrt{1 - \rho^2(X_t)} \, dW_t^2 \right)$$

• It satisfies (with high probability) the "leverage effect"

$$d[g_0(X), \log S]_t = g_0'(X_t)\sqrt{g_0(X_t)}\rho(X_t) \le 0$$

D. Filipović

Variance Swaps

Quadratic Term

Quadratic (Pearson) Diffusions

Model Estimation

Application: Martingality of S

- Question: is S a true \mathbb{Q} -martingale? (vital for pricing!)
- Yes! Write S as stochastic exponential

$$S_t = S_0 \, \mathcal{E}_t \left(\lambda(\mathbf{X})^\top ullet W \right)$$

with

$$\lambda(\mathbf{x}) = \sqrt{\mathbf{g_0}(\mathbf{x})} \begin{pmatrix} \rho(\mathbf{x}) \\ \sqrt{1 - \rho^2(\mathbf{x})} \end{pmatrix}$$

• ...and note that the martingale problem for

$$\widetilde{\mathcal{A}}f(x) = \left(b + \beta x + \sqrt{a + \alpha x + Ax^2} \sqrt{\mathbf{g_0(x)}} \rho(\mathbf{x})\right) f'(x) + \frac{1}{2} \left(a + \alpha x + Ax^2\right) f''(x)$$

is well posed in \mathcal{X} (Yamada–Watanabe)

D. Filipović

Variance Swaps

Quadratic Term Structures

Quadratio (Pearson) Diffusions

Model Estimation

Generalized Method of Moments

Model parameters

$$\theta = (a(=0,1), \alpha(=0,1), A, b, \beta, \ell, \lambda, \phi_0, \psi_0, \pi_0)$$

Observations: 5-vector of VS rates

$$Y_t = (VS_{t,t+\tau_1}^2, \dots, VS_{t,t+\tau_5}^2)^{\top}, \quad t = 1, \dots, T$$

Define (martingale increments) vector-valued function

$$h_t = h(Y_t, Y_{t-1}, \theta)$$

such that

$$\frac{1}{T} \sum_{t=1}^{T} h_{t} \approx \mathbb{E}_{\theta_{0}} [h(G(X_{t}), G(X_{t-1}), \theta_{0})] = 0$$

where
$$G(x) = (g(\tau_1, x), \dots, g(\tau_5, x))^{\top}$$

 Notice: eigenpolynomials of X_t in closed form: Forman and Sørensen [10] provide explicit optimal martingale estimating functions for X_t. Problem: X_t is not observed

Extended Kalman Filter

- De facto standard estimation method
- Pros:
 - Faster and more stable than GMM (simulation study)
 - Uses all data
 - Filters latent factor X_t (useful for pricing)
- Cons: asymptotically inconsistent (but here finite sample!)
- Approximate state transition equation (QML):

$$X_{t+1} \sim \mathcal{N}\left(\mathbb{E}_{\theta}[X_{t+1} \mid X_t], \mathrm{var}_{\theta}[X_{t+1} \mid X_t]\right)$$

Linearize observation equation:

$$Y_{t+1} = G(\hat{\mathbf{X}}_{t+1|t}, \theta) + G'(\hat{\mathbf{X}}_{t+1|t}, \theta)(X_{t+1} - \hat{\mathbf{X}}_{t+1|t}) + \epsilon_{t+1}$$
 where $\hat{\mathbf{X}}_{t+1|t}$ = predicted state

D. Filipović

Variand Swaps

Quadratic Term Structures

Quadrati (Pearson Diffusion

Model Estimation

Data

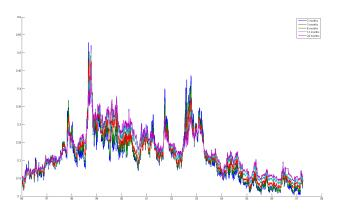


Figure: Variance swap rates $\sqrt{VS_{t,t+\tau}^2}$ on the S&P 500 index from Jan 4, 1996 to Apr 2, 2007. Source: Bloomberg

D. Filipović

Swaps

Quadratic Term Structures

(Pearson Diffusion

Model Estimation

Summary Statistics

Panel A: Variance swap rates

· and · · · · · · · · · · · · · · · · · · ·						
Maturity	Mean	Std	Skew	Kurt	Q_{22}	ADF
2	20.76	6.80	0.87	4.09	49,806.04	-3.84
3	20.90	6.54	0.78	3.87	52,308.54	-3.65
6	21.48	6.32	0.78	3.93	54,570.82	-3.45
12	22.25	6.06	0.62	3.19	56,549.61	-3.07
24	22.86	5.90	0.55	2.75	57,460.86	-2.86
Panel B: Calculated VIX						
2	20.68	6.14	0.71	3.38	51,405.71	-3.63
3	20.71	5.80	0.63	3.20	51,697.76	-3.40
6	20.78	5.23	0.47	2.79	55,149.03	-3.22

Table: Panel A: Summary statistics of the variance swap rates on the S&P 500 index at different maturities (in months) from January 4, 1996 to April 2, 2007, for a total of 2832 observations.

D. Filipović

Swaps

Quadratic Term Structures

Quadration (Pearson)
Diffusions

Model Estimation

Summary Statistics cont'd

- Panel A cont'd: The table reports mean, standard deviation (Std), skewness (Skew), kurtosis (Kurt); the Ljung–Box portmanteau test for up to 22nd order autocorrelation, Q₂₂, 10% critical value is 30.81; the augmented Dickey–Fuller test for unit root involving 22 augmentation lags, a constant term and time trend, ADF, 10% critical value is -3.16.
- Panel B: summary statistics of the two-, three- and six-month VIX calculated using SPX options and applying the revised CBOE VIX methodology.

D. Filipović

Swaps

Quadratic Term Structures

Quadratio (Pearson) Diffusions

Model Estimation

Principal Component Analysis

- ullet PCA of variance swap curve $au \mapsto \sqrt{\mathit{VS}^2_{t,t+ au}}$
- One major factor (level), explains 96% of variance
- Second factor (slope), explains 3% of variance

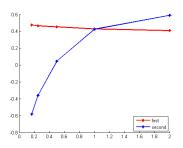


Figure: First two variance swap curve loadings

Model Estimation

Model Specifications

Full specification: no restrictions

$$dX_t = (b + \beta X_t) dt + \sqrt{a + \alpha X_t + AX_t} dW_t$$

$$f(t, t) = \phi_0 + \psi_0 X_t + \pi_0 X_t^2$$

- Nested restricted specifications:
 - A = 0: affine X-dynamics
 - $\pi = 0$: linear spot variance function
 - $\psi_0^2 = 4\phi_0\pi_0$: spot variance function has exactly one zero
 - $\phi_0 = \psi_0 = 0$: sv function has exactly one zero at x = 0
- Report likelihood ratio

$$LR = 2 (log L_{Full} - log L_{REST}) \sim \chi_{\# rest}^2$$

D. Filipović

Swaps Quadration

Term Structure

(Pearson) Diffusions

Model Estimation

Estimation Results: Overview

Туре	Full	A = 0	$\pi = 0$	$\psi_0^2 = 4\phi_0\pi_0$	$\phi_0 = \psi_0 = 0$
а	0	0	0	0	0
α	1	1	1	0	0
Α	0.402	0	1.620	0.462	0.320
b	2.005	0.529	4.083	0.979	0.098
β	-0.742	-0.264	-0.839	-1.034	-0.849
ℓ	-0.023	-0.003	-1.273	0.300	0.032
λ	-0.243	0.020	-1.503	-0.590	-0.458
ϕ_{0}	0.016	0.000	0.693	0.002	0
ψ_{0}	-0.002	0.007	0.008	0.010	0
π_{0}	0.002	0.009	0.003	0.013	1.640
LR	0	386	620	264	286

D. Filipović

Varianc

Quadratic Term Structures

Quadration (Pearson)
Diffusions

Model Estimation

Estimation Results

• Full model of class 3 gives best fit

$$dX_t = (b + \beta X_t) dt + \sqrt{X_t + AX_t^2} dW_t$$

- All nested restricted specifications strongly rejected, in particular the affine ones ("A=0", " $\pi=0$ ")
- Class 3 combines affine behavior for small X_t and quadratic behavior for large X_t
- Quadratic terms allow for extreme movements and hump shaped VS term structure
- Drawback: spot variance function bounded away from zero $(\geq 0.1^2)$

D. Filipović

Variance Swaps

Quadratic Term

Quadration (Pearson Diffusion

Model Estimation

In-Sample Analysis: Predicted VS

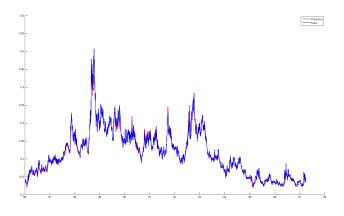


Figure: Very good fit of predicted (filtered) variance swap rates vs. data for 6 months maturity

D. Filipović


Variance Swaps

Quadratic Term Structures

Quadrati (Pearson Diffusion

Model Estimation

In-Sample Analysis: Humps



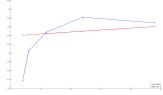


Figure: Hump shaped VS term structure on 15-Dec-1998. Quadratic model (left), linear model ($\pi=0$) right.

D. Filipović

Variand

Quadratic Term

Quadration (Pearson)

Model Estimation

Out-of-Sample Analysis: VIX Futures Pricing

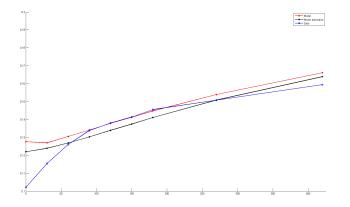


Figure: Challenging exercise for the model: VIX futures on Feb 15, 2007. Maturities 30, 60, 90, 120, 150, 180, 270, 420 days. Systematic pricing error for VIX due to jumps. Acceptable result.

D. Filipović

Variand Swaps

Quadration Term

Quadration (Pearson)

Model Estimation

Nonlinear Phenomena

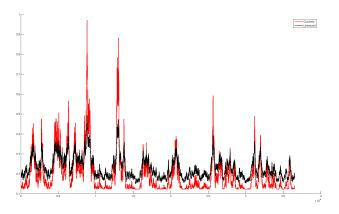


Figure: Simulation of a spot volatility trajectory over 100 years. In black the linearized model. We see volatility spikes and clustering. Do we need jumps after all?

D. Filipović

Swaps Quadratio

Quadratic Term Structures

(Pearson) Diffusions

Model Estimation

Conclusion

- Need for variance swap term-structure models
- Quadratic term structure (closed form) led to quadratic factor process
- Quadratic models are much more flexible than linear-affine models
- Data imply strong statistical evidence for quadratic terms
- Quadratic models capture nonlinear phenomena: rare events, volatility clustering

D. Filipović

Swaps Quadratio

Quadration Term Structure

Quadration (Pearson)
Diffusions

Model Estimation

References I

D. H. Ahn, R. F. Dittmar, and A. R. Gallant. Quadratic term structure models: Theory and evidence. The Review of Financial Studies, 15:243–288, 2002.

M. Britten-Jones and A. Neuberger. Option prices, implied price processes and stochastic volatility.

Journal of Finance, 55(2):839–866, 2000.

H. Buehler.
Consistent variance curve models.
Finance Stoch., 10(2):178–203, 2006.

P. Carr and L. Wu.

Variance risk premiums.

The Review of Financial Studies, 22(3):1311–1341, 2009.

D. Filipović

Model Estimation

References II



L. Chen, D. Filipović, and H. V. Poor.

Quadratic term structure models for risk-free and defaultable rates.

Math. Finance, 14(4):515-536, 2004.



P. Cheridito, D. Filipović, and M. Yor.

Equivalent and absolutely continuous measure changes for jump-diffusion processes.

Ann. Appl. Probab., 15(3):1713–1732, 2005.



R. Cont and T. Kokholm.

A Consistent Pricing Model for Index Options and Volatility Derivatives.

SSRN eLibrary, 2009.

D. Filipović

Variance Swaps

Quadration Term Structure

Quadration (Pearson)
Diffusions

Model Estimation

References III

C. Cuchiero, M. Keller-Ressel, and J. Teichmann.

Polynomial processes and their applications in mathematical finance.

Working Paper, 2008.

D. Egloff, M. Leippold, and L. Wu.

The term structure of varaince swap rates and optimal variance swap investments.

Journal of Financial annd Quantitative Analysis, forthcoming, 2010.

J. L. Forman and M. Sørensen.

The Pearson diffusions: a class of statistically tractable diffusion processes.

Scand. J. Statist., 35(3):438-465, 2008.

D. Filipović

Swaps

Quadratic Term Structures

Quadration (Pearson)
Diffusions

Model Estimation

References IV



G. J. Jiang and Y. S. Tian.

The model-free implied volatility and its information content.

The Review of Financial Studies, 18(4):1305–1342, 2005.



M. Leippold and L. Wu.

Asset pricing under the quadratic class.

Journal of Financial and Quantitative Analysis, 37:271–295, 2002.



H. Zhou.

Itô conditional moment generator and the estimation of short-rate processes.

J. Financial Econometrics, 1:250-271, 2003.